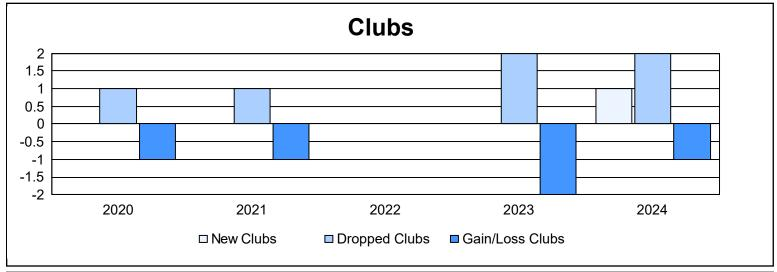
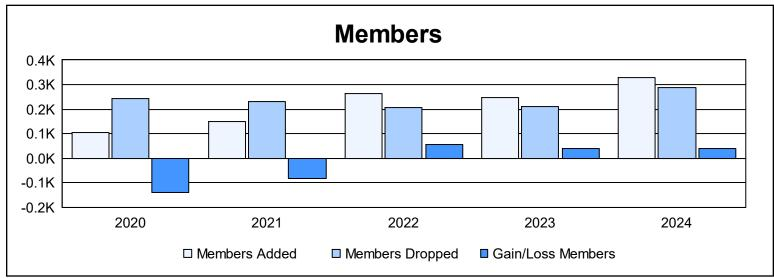
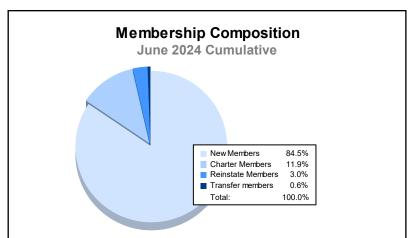
District 43 K

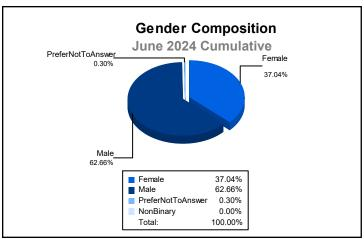
As of June 2024 Cumulative

Year	New Clubs	Dropped Clubs	Gain/ Loss Clubs	New Members	Charter Members	Reinstate Members	Transfer Members	Total Member Added	Total Members Dropped	Gain/ Loss Members
2019-2020	0	1	-1	91	1	8	3	103	243	-140
2020-2021	0	1	-1	134	0	10	5	149	232	-83
2021-2022	0	0	0	238	3	16	7	264	208	56
2022-2023	0	2	-2	231	0	6	12	249	209	40
2023-2024	1	2	-1	277	39	10	2	328	289	39
Average	0	1	-1	194	9	10	6	219	236	-18









MBR0065 Page 2 of 2 8/14/2024 5:25:08PM